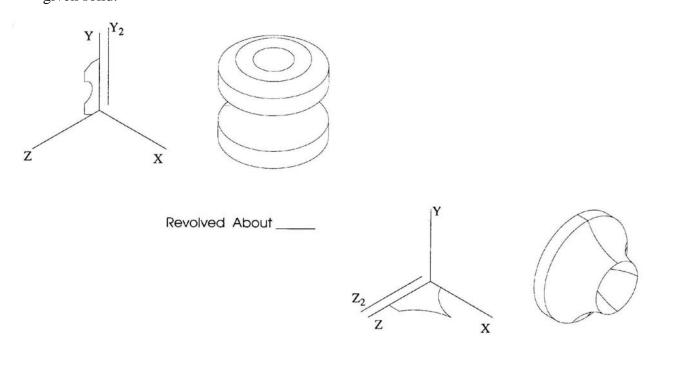
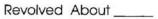
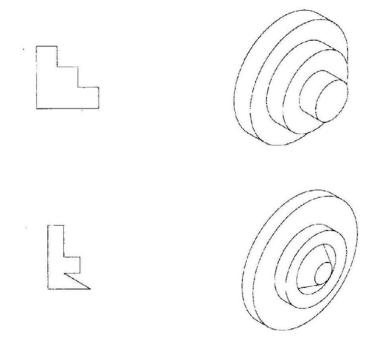
Name:

1a. For the problems below, indicate the axis about which the 2-D shape was revolved to obtain the given solid.



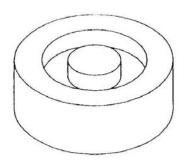


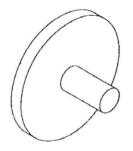
1b. For the problems below, **draw the axis** (on/near the 2-D shape) about which the 2-D shape was revolved to obtain the given solid.



Quiz #

2. For the objects below, draw the 2-D shape that was revolved to make the following objects. You may sketch the shape in either the blank area next to the object or use the dot paper.





•	٠	•	•	•	•	•	•	•	•
•	•	•	•	•	•	•	•	•	•
•	•	•	•	•	•	•	•	•	•
•	•	•	•	•	•	•	•	•	•
•	•	•	•	•	•	•	•	•	•
			•		•		•		•
•	•	•	•	•	•	•	•	•	•
·	•	•	•	•	•	•	•	•	•
·	•	•	•	•	•	•	•	•	•
•	•	•	•	•	•	•	•	•	•
•	•	•	•	•	•	•	•	•	•
•	•	•	•	•	•	•	•	•	•
•	•	•	•	•	•	•	•	•	•

3. For the objects below, circle the 2-D shape that was revolved to create the object.

